



Today

We look back ten





- 1. Eye Gazing
- 2. AAC
- 3. Smartboards
- 4. Tablets
- 5. Apps
- 6. Virtual reality

















Klettaskóli

130 Students6 students in Participation Class

80 Professionals

90 Teacher Assistants











Education for life



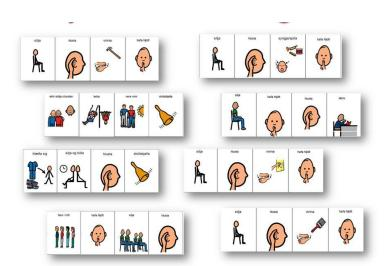








Visual Support









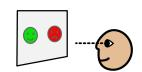
























Eye Gazing

How it all started.





Eye Gazing Development



2013



2017



Klettaskóli gets 5 Eye Gaze devices Games and Communicator 5



Translated communication software

I-Series

Most powerful Eye Gazing Computer there is



Getting to know the technology Using games











Emma Lilja's story






























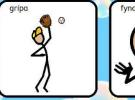






















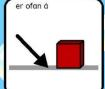
















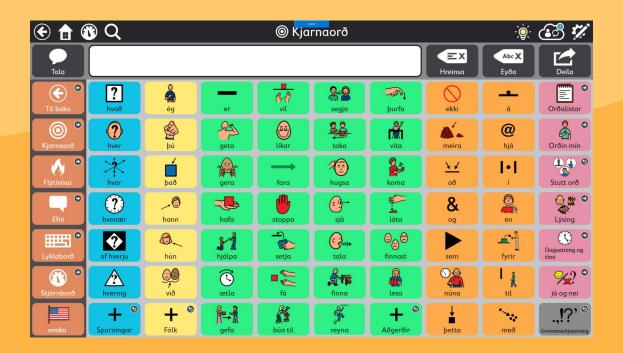






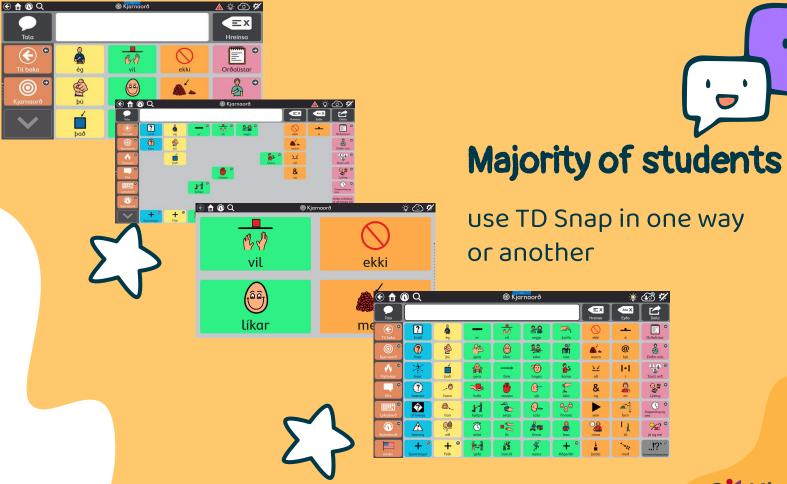


TD Snap













Different Page Sets









Page Set for Visually impaired

Page Set for RETT syndrom

APHASIA Page set

Motor Plan Page Set





Today, few students in Klettaskóli training for Eye Gazing



One student has his own i-Series device











Presume competence

01

Believe in capability

Even if your student is passive

02

communication partner

Be active modeling all the time

03

Never give up trying

It takes time to learn new language







TD Snap our second language













Their language has to be visible













Their language is always there









They go- the language goes





The last 10 years

- PECS folders
- Talk Tablet
- Go talk
- TD Snap







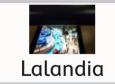




Not only their voice

- Day schedule
- Favorite activities
- Timer
- Big changes















Klettaskóli í apríl

Klettaskóli í maí

Klettaskóli í byrjun í júní



Sumarfrí 8 júní

sumarfrí í júlí

sumarfrí í byrjun ágúst







Smartboard engages students


































It's easy for everybody to use it











Easy games



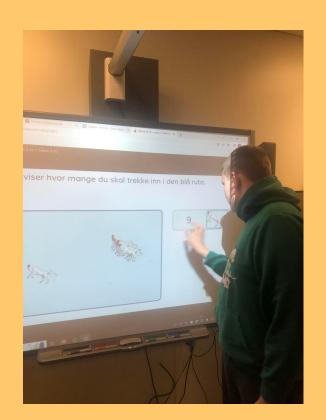









Good math website from Norway











Good website with educational games:










Good math games for smartboards











Puzzles on tablets and smartboards











I have used tablets a lot with my students











Independent work on tablets











If they have a hard time working independently I use timers











Good apps that work for Android tablets



Color and Shape



Teacher's pack



Writing Wizard



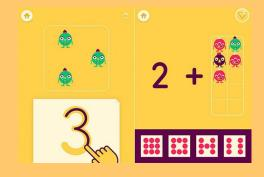
Bitsboard



Symmetry



Book Creator



Quick Math





Working independently on computers











It's helpful to use touchscreen It's easy to move the screen









This student uses eye gaze games with touch











Never give up

































This student today
































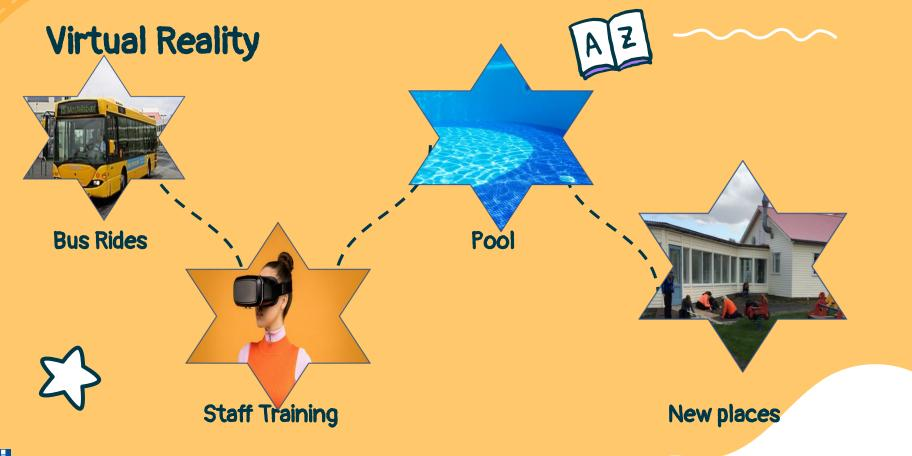
























"Technology is just a tool. In terms of getting the kids working together and motivating them, the teacher is most important."







OUR TEAM











Guðný



Ása



Vallý

hanna.run.eiriksdottir@rvkskolar.is

gudny.jonsdottir@rvkskolar.is

asa.run.ingimarsdottir@rvkskolar.is valgerdur.marinosdottir@rvkskolar.is















TAKK-HVALA



